


new year plan?







Wishing you a
MERRY CHRISTMAS & a
HAPPY NEW YEAR!

Dear Santa:
This is our
Wishlist for
Next Year's
Christmas Gift:
1) Table Lamp












all day

5



Eco-friendly gifts for family and friends

It's the season of gifting. Picking out the perfect gifts for family and friends - while caring for the environment with sustainable goodies. Below are some ideas:



Handmade holiday greeting card that's made from reused and recycled papers. This way, you can show the love for the receiver and planet with a personal touch.

Source:

https://greenssteel.com/blogs/news/why-are-plastic-straws-so-bad-for-sea-turtles https://www.ikea.com/th/en/p/anledning-drinking-straw-clear-glass-70513351/https://www.ikea.com/th/en/ideas/treats-to-feel-good-about-pub40af1c11

Who can say no to chocolate

The cocoa in all IKEA-branded chocolate bars is UTZ certified, which means sustainable farming and fair conditions for workers, while safeguarding the environment.





Did you know that plastic straws can get lodged in the nose of a sea turtle? So we can skip plastic and use glass / stainless steel straws instead as they can be reuse over and over again.





Start your year right with these New Year's resolutions!

A better version of you

Keep up all the good work and change the bad habit. This will help you become who you want to be.

Setting resolutions can help you get motivated and closer to your goals.

Your goal can be any little thing that makes you look forward to what's coming - the better you.

At the end of the day, it's all about the intention.



Source: https://www.ikea.com/us/en/this-is-ikea/sustainable-everyday/a-better-world-starts-at-home-pub2c6b4861 https://www.undp.org/china/blog/why-humanity-must-save-nature-save-itself

A better world starts at home

You can live a more sustainable life at home that is better for the planet.

Things like reducing food waste, using reusable shopping bags, and eating more plant-based foods, may seem small – but that's the beauty of small actions, they all add up.

























Last issue's theme:

As the sun shines happily on the cool, rippling surface of the sea, Angna and Anya decide to visit the beach. How do you think Angna and Anya spend their time on the beach?











Kasha, 10 years old

Lalin, 9 years old

Peraphat, 11 years old

Next issue theme:

After discovering the New Year's resolution and setting your own goal, how would you want Angna and Anya to reward you for achieving those goals?

Include your name, Smålish passport number, age, address and contact number, and send your drawing to angna@smalesthailand.com or 38 Moo 6 Bangna-Trad Rd. (k.m. 8) Bangkaew, Bangplee, Samutprakarn 10540 by **28 Feb 23**. 1 lucky winner will win Portable drawing case/MÅLA









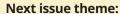
The brothers were strolling in the forest while waving to the creatures living in it. It was a hot day since there was global warming. Everyone had a fan and tried staying home as much as possible. There were air conditioners there. "We should get one too!" suggests Alex excitedly.

"We should get one too!" suggests Alex excitedly.

Tampi just shook his head. "If everyone keeps using those, it will be hotter. People shouldn't waste things too as that will make the earth hot." Why don't we encourage everyone not to waste things?" Tampi smiled in agreement. They started making posters. They even made an invitation to a talk about global warming. Everyone agreed with them and stopped cutting down too many trees and planting more. This way, they don't have to go to supermarkets as they have their food. With the help of the creatures, everyone

Anna, 12 years old

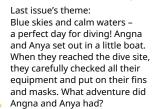




As we set the goal for the new year, Angna and Anya would love to hear how this year has been for you?

lived a green and healthy life. Why don't you help too?

In no more than 100 words, include your name, Smålish passport number, age, address, and contact number and send your letter to angna@smalesthailand.com or 38 Moo 6 Bangna-Trad Rd. (k.m. 8)Bangkaew, Bangplee, Samutprakarn 10540 by **28 Feb 23**. 1 lucky winner will win Portable drawing case/MÅLA









Art and craft -Button Christmas Tree Stack Ornaments

*Adult supervision might be necessary.

Let's make an adorable stacked Christmas tree out of buttons! You can hang it up on your tree or attach it to a gift bag for the holidays.

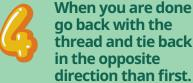
Materials:

- 11 Green Colored buttons small to large
- Needle
- String
- Scissors
- Star button
- 3 brown/black buttons

Select the appropriate buttons for the Christmas tree.



When you are on the end of the green buttons you have to continue with small size brown buttons for the trunk.



Tie a knot on the end and hang!











